

Professional CO₂ and O₂/CO₂ Incubators

Incubation

CO₂ and O₂/CO₂ Incubators

Providing an ideally controlled environment

for various cell cultures

Image: Color of the sec of the se





Panasonic, well known throughout the world for its high-quality biomedical equipment, now introduces a wide variety of cell culture incubators utilizing advanced technology for unprecedented temperature and CO₂ (and O₂ for some models) control in processing various cell cultures.

In order to prevent contamination, the ultimate enemy of laboratories, Panasonic incubators employ an exclusive inCu saFe (copper enriched stainless steel) interior chamber, SafeCell UV (Ultraviolet) lamp system and industry-first H₂O₂ (Hydrogen Peroxide) decontamination system.

Preventive Contamination Control & Decontamination System

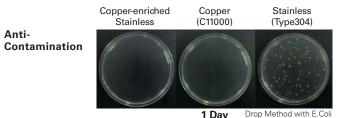
Contamination is the worst enemy of cell culture. Panasonic's solution to the problem is Preventive Contamination Control powered by Exclusive inCu saFe copper-alloyed stainless steel interior and patented SafeCell UV sterilization system that significantly reduce the risk of contamination while cell culture protocols are in process.

inCu saFe inCu

inCu saFe copper-enriched stainless steel is Panasonic saFé proprietary solution against contamination that combines the bacteria-killing property of copper with the corrosion resistance of stainless steel.

Copper-enriched Stainless Steel Kills Mycoplasma

Panasonic is proud to announce that InCu saFe, the copper-enriched stainless steel used in the interior of its CO2 and O2/CO2 incubators, kills mycoplasma. Mycoplasma is one of the most common causes of contamination found in cell culture and the source can often be traced back to contaminated laboratory apparatus. The inCu saFe walls and shelves inside Panasonic CO2 and O2/CO2 incubators eliminate mycoplasma and significantly reduce the risk of contamination without emptying the incubator.



Drop Method with E.Col (ATCC8739)

0			
Species	Stainless (Type304)	Copper Alloy Stainless	
Escherichia coli (ATCC8739)	0%	99.928%	
Escherichia coli (IF03301)	0%	99.847%	
Staphylococcus aureus (ATCC6538P)	0%	99.998%	
Bacillus subtilis (ATCC6633)	0%	99.997%	

(N=3) *Bacteria killing rate=(1-Test Sample Colony No./Control Colony No.) x 100

SafeCell UV

SafeCell UV system with programmable ultraviolet lamp, isolated from cell cultures, sterilizes chamber air and water in the humidifying pan to maintain contamination-free conditions within the chamber.

Bacteria killing rate after 24 hrs* (Drop Method)

Airflow and water pan

decontamination using a UV system

Colony number

11

0

0

*Bacteria not detected after 2 minutes of UV radiation.

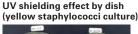
Completely Safe for Cell Culture

- Ozone-free UV lamp
- UV shielded from culture area by the tray cover of humidifying pan.
- UV shielding by laboratory dishes and flaskets

(Laboratory dishes and flaskets are made of polystyrol with thickness of 50 mm, shielding UV 100%. (Photos below show the lid of the laboratory dish shielding UV without preventing proliferation of culture.)

UV effect on humidifying water (actual machine test)







(without UV)

30 minutes after door opening

2 minutes after UV radiation

5 minutes after UV radiation

UV effect on circulating air in chamber

AM11:40

The decontamination time shown above is a guide. Actual process time may differ depending on chamber cleaning time and set-up time

Decontamination requires Panasonic exclusive H₂O₂ reagent

During decontamination, the door is locked by the electric interlock to prevent inadvertent opening.

Above decontamination process is done by using standard interior items. Additional shelves and dishes may impair the effect of decontamination.



Rapid, Effective and Safe H2O2 decontamination Cycle with minimum downtime

Industry-first, Panasonic unique high-speed decontamination system utilizing vaporized H₂O₂ offers time-saving and documented chamber decontamination with complete safety.

• Whole decontamination process takes less than three hours saving valuable time. For example, if the decontamination cycle is started at 9 am, the unit will be ready for use in the afternoon.

• All interior components are decontaminated in situ. No need for time-consuming removal and autoclaving.

• After decontamination H2O2 vapor is decomposed to harmless water and oxygen by UV light.

• Outer door is automatically locked during the decontamination cycle by the electric interlock system to ensure operator safety.

 Unlike a high heat decontamination incubator, Panasonic's unique H₂O₂ decontamination cycle does not emit high heat. Therefore, when two MCO-19AIC are stacked, one incubator can be decontaminated without affecting the temperature in the other.

H ₂ O ₂ D	econtamination Pro	cess*		
Prepara (12, 12, 13, 14, 14, 14, 14, 14, 14, 14, 14, 14, 14	. 6	 Remove all interior components Clean the chamber Reposition the interior components to the specified positions for in situ decontamination 		
	-	Pour a bottle of Panasonic H2O2 reagent into the H2O2 vapor generator Position the H2O2 vapor generator in the chamber		
Decont	amination			
AM9:15	cycle status.	on cycle is monitored for safety and eutralization sequence assures total rator safety.		
	1. Start Cycle:	When the H2O2 button is pressed a confirming message prompts the user to proceed with the decontamination cycle or cancel. The outer door is automatically locked.		
130	2. H2O2 Vapor Cycle:	Once the door locks automatically, the cycle starts. The flashing H2O2 display confirms the process and counts down remaining H2O2 vaporization time.		
mins	3. UV Resolution: Heat been with the 5 0 min 90 min Territo. 000 Territo. 000 Territo. 000 Territo. 000	The H2O2 vapor generator automati- cally completes after a 7 minute cycle. UV lamp comes ON. The flashing UV Resolve display counts down remaining time in the UV cycle as H2O2 is reduced to water and trace oxygen.		
	4. Cycle Complete:	When the cycle is complete the door lock releases automatically. The H2O2 vapor generator and cable can be disconnected and removed and all interior components restored to their normal position.		
Finish (12, 12, 13) (9, 3) (1, 6) (1, 12, 13) (1,	Wipe out the chamber.Reposition the interior c	omponents to their normal positions.		
Start/R	esume culture Decontamination started at resumed by the afternoon.	9 am enables cultures to be started or		

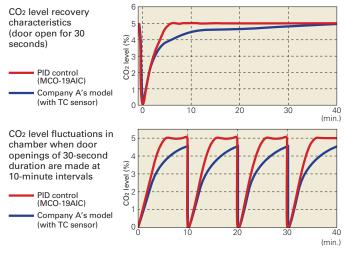
Environmental Improvement with High Precision

Faster CO2 Level Recovery (MCO-19AIC/19M)

Fast recovery of the CO₂ level is due to the effective combination of an infrared CO₂ sensor and PID (Proportional, Integrated and Differential) control. This incubator offers a long-awaited performance level with a more stable CO₂ environment to reliably function for heavy usage situations that require frequent door openings.

Panasonic's Infrared CO₂ sensor is not affected by changes in temperature or humidity. It utilizes a ceramic heater instead of flashing bulbs or chopper motors. The long reliable life of our sensor is achieved by not using any mechanical or moving parts.

Maintaining uniform CO₂ levels is assured even with frequent incubator door openings.



Improved Temperature Stability with D.H.A. System (Except MCO-175/80IC)



The patented Direct Heat and Air Jacket[™] conditioning system precisely regulates temperature through three independent heating zones under microprocessor PID control. Uniform temperatures are further enhanced by gentle fan circulation.

- The main heater provides precise temperature control.
 The bottom heater warms the distilled water and controls chamber humidity.
- The outer door heater prevents condensation on the inner door and facilitates quick temperature recovery after door openings.

Easy Maintenance

Auto Calibration (MCO-18AC/20AIC)

The microprocessor will automatically "Zero" the incubator using room air as a reference. This feature will maintain an accurate CO₂ control without worrying about CO₂ drift. (Dual IR sensor system used in MCO-19AIC/19M requires no zero calibration.)

Automatic Setup

By turning on the power and simply entering the temperature and CO2 setpoints into the unit you can walk away while the microprocessor takes over. The unit will attain setpoint and adjust itself to your required parameters.

Rounded Corners

The interior chamber is constructed of Copper Alloy stainless steel with rounded corners. All plenums, shelves, brackets and standard humidity pan are removable without the use of tools. These design features provide an interior that is easily cleaned to reduce chances of contamination.

For Superior Usability

Field-reversible Door

The reversible door allows right or left opening depending on the installation space and how other peripheral equipment are positioned. Each corner of the door has a special grip for easier opening.



Shelves Provide Easier Access to Culture Containers (MCO-18AC/19AIC/20AIC/19M)

Much more convenience has been obtained by slanting downward the bending direction of the front of the shelves. As a result, putting in and taking out culture containers like dishes and micro plates have become extremely easy.



Water Level Sensor

The humidity pan has an optical water level sensor to warn of a low water level.



Automatic CO2 Cylinder Switchover System (option)

This system automatically switches from the primary to secondary gas cylinder when a CO₂ gas level drop in the chamber is detected. The in-use gas cylinder is confirmed on the control panel.

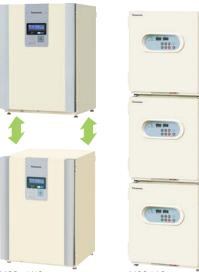
Inner Door and Gasket

The inner design is critical to successful contamination control technique. The inner gasket body forms an effective thermal transition between the ambient air and warm, humidified incubator atmosphere, minimizing condensation and eliminating moisture traps which can harbor contaminants.



Stackable Design Takes Up Less Space

By simply using the fixing metal supplied as a standard accessory, two*¹ or three*² units can be stacked according to available space and usage. This configuration is also cost-effective. *1 MC0-5AC/18AC/19AIC/20AIC/175/5M/19M *2 MC0-5AC/5M



MCO-19AIC

CO2 Incubator with Water Jacketed System for **Stable Temperature Environment**

Water Jacketed System

The large size MCO-175 model incorporates a water jacketed system which takes advantage of the heat retention characteristics of water. Because there is no sudden temperature change or loss of temperature during power failure, a stable temperature environment is ensured.

PID control plus chamber direct sensing system maintains a high-precision temperature environment.

Through the combination of a PID (Proportional, Integrated and Differential) control system for ultra-precise temperature control and a cabinet-air sensing system which accurately monitors inside temperature, this model exhibits exceptional precision within ±0.1 degree of the preset temperature. For the temperature sensor, a durable, ultra-precise PT sensor (Pt 100W) is used.

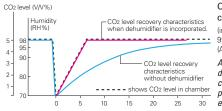
Automatic stop mechanism for fan motor and CO2 valve

With this mechanism, the fan motor and CO2 valve are automatically stopped when the door is opened. This prevents air flow from the chamber and prevents air contamination due to the mixing of air.

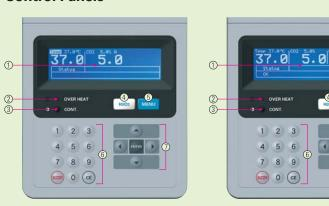
Automatic control door heater

The inside door incorporates a door heater that is interlocked with the temperature adjuster for automatic control. This prevents temperature differences between the chamber and the inner door, thereby preventing dew condensation on the inner door.

Thorough pursuit of high-precision cultivation

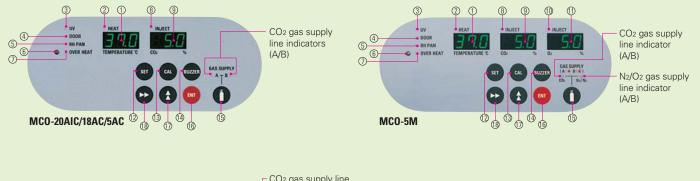


CO₂ level recovery characteristics (initial value of chamber: 37°C. 99% RH, 5% CO₂ level) (Ambient condition: 20°C, 70% RH) A compact electronic dehumidifier plus a thermal conductivity CO2 sensor produces a high-precision CO2 . environment



MCO-19M

- ① Digital alphanumeric LCD display. Message display
- Pop-up menu
- Overheat indicator ③ Display contrast adjustment
- ④ H2O2 decontamination sequence start key
- (5) Menu call button
- O Positive feedback tactile input buttons
- O Positive feedback tactile entry and function keys



5.

0

6

×

1

		indicators (A/B)				
\$ Q D -	89 Q Q	(4)				
(1) → 0008 → 07 (5) → 80 720 → 80 MGR (7) → 078 MAT → 10 → 10 → 10 → 10 → 10 → 10 → 10 → 1						
MCO-80IC High humidity	mode indicator 🖤 🛈 🔞	¹⁵ Upper limit				
① Digital temperature indicator	10 O2 inject lamp	alarm reset key				
2 Heater lamp	1 Digital O2 density indica	isity indicator				
③ UV indicator	12 Set key					
④ Door lamp	(13) Calibration key					
(5) Water level alarm lamp	(1) Alarm buzzer stop key					
Opper limit regulator	15 Gas supply line switching	ng key*				
⑦ Over heat lamp	16 Enter key					
⑧ CO2 inject lamp	🗊 Numeric shift key					
(9) Digital CO ₂ density indicator	18 Digital shift key					
	*When a changeover accessory is	s installed.				

	Water level
Alarm lamp	alarminuicator
Alaitti laitip	O
	Door ajar indicator
Digital temperature indicator	370 0000
	Temperature
Digital CO ₂ indicator	control indicator
	CO2 supply indicator
Alarm test switch	Alarm buzzer switch
Alarm switch	
Temperature read out button	Power switch
Temperature read out buttom	Temperature
CO ₂ read out button	setting knob
CO2 setting knob	Zero-point adjustor

MCO-175

Control Panels

MCO-20AIC


Large capacity, full-function

- Continuous contamination control with inCu saFe interior and SafeCell UV technologies
- Direct Heat Air Jacket (DHA) heating system provides accurate temperature control.
- Precise CO₂ control and immediate recovery with infrared sensor.
- Double stackable
- Field-reversible door

MCO-19AIC

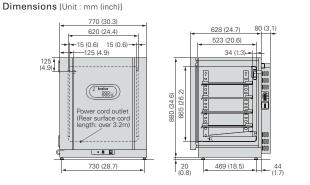
Most complete solution

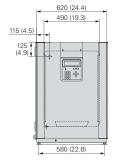
- Continuous contamination control with inCu saFe interior and SafeCell UV (option) technologies.
- Direct Heat Air Jacket (DHA) heating system provides accurate temperature control.
- Precise CO₂ control and immediate recovery with new dual infrared sensor.
- Panasonic unique H₂O₂ Decontamination System
- LCD Graphical Controller/Display, Door Mounted
- Double stackable
- Field-reversible door



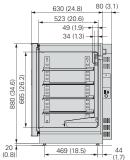
Interior volume: 215L (7.6 cu.ft.)







Interior volume: 170L (6.0 cu.ft.)



MCO-18AC

Accurate & Reliable

- Continuous contamination control with inCu saFe interior and SafeCell UV (option) technologies
- Direct Heat Air Jacket (DHA) heating system provides accurate temperature control.
- Double stackable
- Field-reversible door



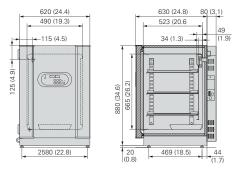
(option)

CO2 level: 0 - 20%

Temperature: Ambient temp. +5°C - 50°C

Interior volume: 170L (6.0 cu.ft.)

Dimensions [Unit : mm (inch)]



MCO-5AC

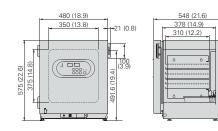
Personal type

- Continuous contamination control with inCu saFe interior and SafeCell UV (option) technologies.
- Direct Heat Air Jacket (DHA) heating system provides accurate temperature control.
- Accurate CO2 control & recovery characteristics
- Compact, triple stackable
- Field-reversible door



Interior volume: 49 L (1.7 cu.ft.)

Dimensions [Unit : mm (inch)]



MCO-80IC

Reach-in design

- Continuous contamination control with inCu saFe interior and SafeCell UV (option) technologies.
- Large capacity cabinet allows flexibility in usage.
- Full view, double paned glass door allows easy observation of cultured samples.
- Forced air surrounding chamber allows uniform temperature distribution with no temperature gradients.
- Precise CO2 control and immediate recovery with infrared sensor.
- Unique door heater system prevents condensation.
- Cabinet can accommodate a roller bottle apparatus.

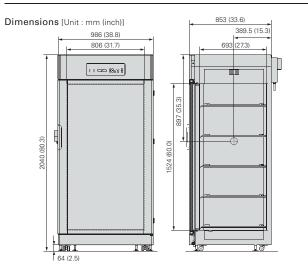




CO2 level: 0 - 20%

Temperature: Ambient temp. +5°C - 50°C

Interior volume: 851 L (30.1 cu.ft.)



MCO-175

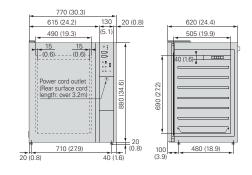
- Water jacket type
- Water jacket heating system
- Accurate temperature and CO₂ control & recovery characteristics
- Double stackable



Water Jacket

CO ² level: 0 – 20%
Temperature: Ambient temp. +5°C — 50°C
Interior volume: 170L (6.0 cu.ft.)

Dimensions [Unit : mm (inch)]



MCO-19M

Most sophisticated solution

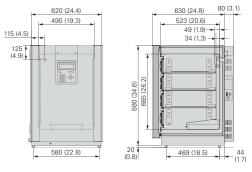
- Continuous contamination control with inCu saFe interior and SafeCell UV (option) technologies.
- Direct Heat Air Jacket (DHA) heating system provides accurate temperature control.
- Precise CO₂ control and immediate recovery with new dual infrared sensor.
- LCD Graphical Controller/Display, Door Mounted
- Easy-to-access double inner door system
- Double stackable
- Field-reversible door



Temperature: Ambient temp. **+5°C — 50°C**

Interior volume: 170 L (6.0 cu.ft.)

Dimensions [Unit : mm (inch)]



MCO-5M

Personal type

- Continuous contamination control with inCu saFe interior and SafeCell UV (option) technologies
- Direct Heat Air Jacket (DHA) heating system provides accurate temperature control.
- Preventive contamination control
- Compact design
- Triple stackable
- Field-reversible door





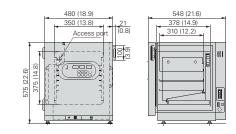


CO ² level: 0 – 20%	02 level: 1 –	18%, 22–80%

Temperature: Ambient temp. +5°C — 50°C

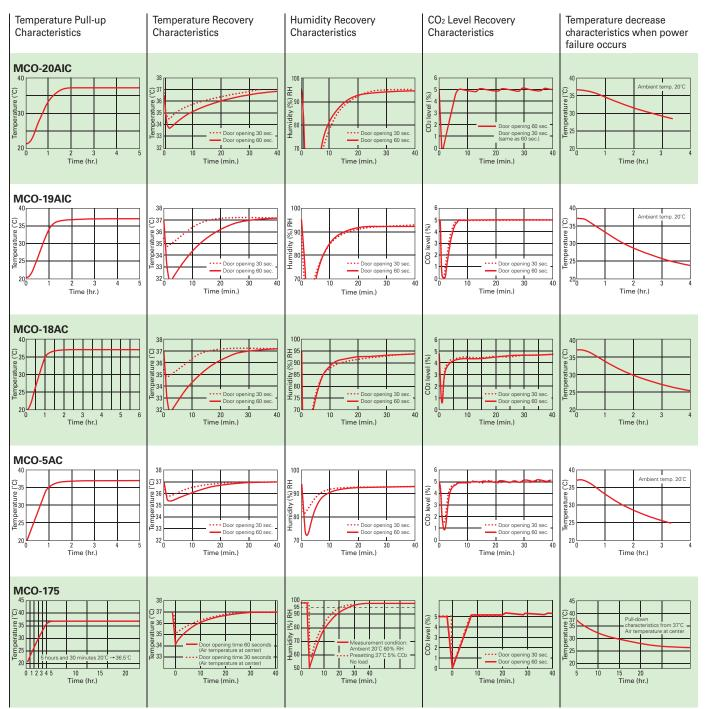
```
Interior volume: 49 L (1.7 cu.ft.)
```

Dimensions [Unit : mm (inch)]



Performance Data

CO₂ Incubators



Optional Accessories

2 different models can be stacked* according to usage. *Stacking kit (optional metal tool and spacer) are required. For more details, see tables on the right.



Stacking example Top (MCO-19-AIC) Bottom (MCO-20AIC)

Stacking Kits

Upper unit Lower unit	MCO-175	MCO-18AC/ 19AIC/19M	MCO-20AIC	MCO-5AC/ 5M
MCO-175	MCO-175SB-PW	MCO-18SB-PW	MCO-175SB-PW	_
MCO-18AC/19AIC/19M	—	(Standard)*1	_	_
MCO-20AIC	—	MCO-21SB-PW	(Standard)*2	—
MCO-5AC/5M	—	_	—	(Standard)

*1: 0.5 kit is included and fixed under rear cover of MCO-18AC/19AIC/19M. *2: 0.5 kit is included and fixed under rear cover of MCO-20AIC.

Panasonic DAQ Systems

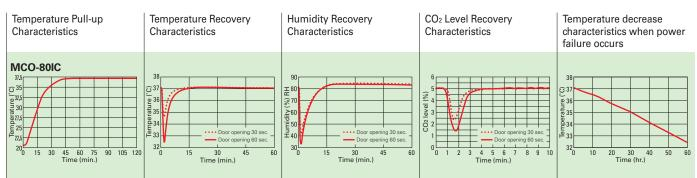
Monitoring Features

Integrated remote monitoring system for Panasonic biomedical products (optional) Panasonic Data Acquisition Software MTR-5000-PW This software is fully compatible with MCO-5AC, 18AC, 19AIC, 20AIC, 80IC, 5M and 19M. It allows data transfer between these models and a PC.

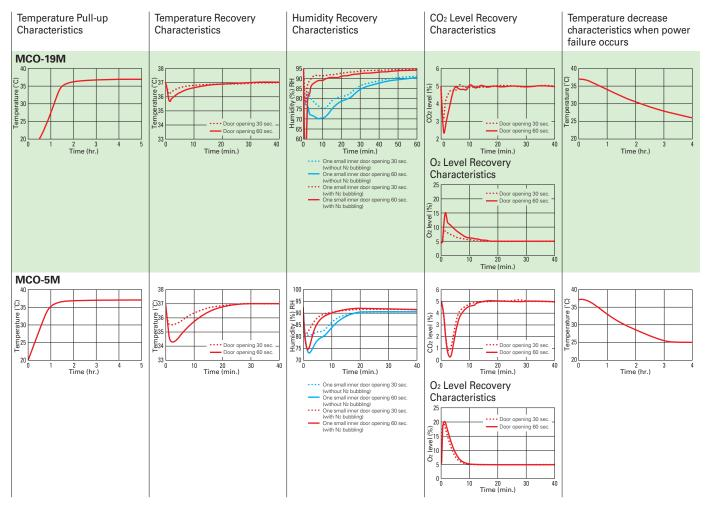
Ethernet (LAN) Interface MTR-L03-PW or Interface board MTR-480-PW Exclusive option for Panasonic biomedical products RS232C and RS485, for easy installation



Reach-in CO2 Incubator



O₂/CO₂ Incubators



	MC0-175	MCO-18AC	MCO-19AIC/19M	MCO-20AIC	MCO-5AC/5M	MCO-80IC
Roller base	—	MCO-18	BRB-PW	MCO-20RB-PW	MCO-5RB-PW	—
Individual small door	(Standard)	—	(Standard for 19M)	MCO-20ID-PW	—	MCO-80ID-PW
Extra shelf and brackets	MCO-46ST	MCO-4	7ST-PW	MCO-58ST-PW	MCO-30ST-PW	MCO-80ST-PW
Half tray		MCO-25ST-PW		MCO-35ST-PW	—	—
CO ₂ /N ₂ pressure regulator			MCO-100L-PW			—
Water preservative agent	MC0-100C	—	_	—	—	—
Recorder (CO2 & Temp.)	MCO-101TR*1	—	—	—	—	—
Panasonic DAQ system	—		MTR-5000	-PW/MTR-L03-PW or M1	V/MTR-L03-PW or MTR-480-PW	
Automatic CO ₂ Cylinder Changeover System	—	MCO-21GC-PW			MCO-5GC-PW	MCO-80GC-PW
Semi-automatic one point Gas Calibration kit	—	—	MCO-SG-PW	—		
UV system kit	—	MCO-18UVS3-PE*2/PK*3	MCO-19UVS-PE*2/PK*3	—	MCO-19UVS-PE*2/PK*3	MCO-80UVS-PE*2/PK*3
UV lamp replacement kit	—		MC0-20	UV-PW		—
4-20mA Interface	—	—		MC0-42	DMA-PW	
Stand	MKD-300T	MCO-5	OT-PW	MKD-300T	—	—
Stackable stand for 2 units	MKD-200T-PW	MKD-1501	1/200T-PW	MKD-2	DOT-PW	—
Roller bottle mounting kit	—	—	—	—	—	MCO-80RBS-PW
Automated water supply system kit	—	—	—	—	—	MCO-80AS-PW
Exclusive H2O2 Decontamination kit	—	—	MCO-HL-PE*2	—	—	—
H2O2 Vapor Generator	—	—	MCO-HP-PW	—	—	_
Exclusive H2O2 Decontamination Reagent	—	—	MCO-H2O2-PE*2/PV*4	—	—	—

 *1 Chart paper: RP-CO, Pen: Cartridge *2 EU only [230V, 50Hz (CE)] *3 Korea only [220V, 60Hz] *4 Except for EU countries

Specifications

	pecifications			CO ₂ Inc	ubators				ocubators
Mo	odel No.	MCO-20AIC	MCO-19AIC	MCO-5AC	MCO-18AC	MCO-175	MCO-80IC	MCO-19M	MCO-5M
	erior dimensions (W x D x H)	770 x 708 x 900 (mm)	620 x 710 x 900 (mm)	480 x 548 x 575 (mm)	620 x 710 x 900 (mm)	770 x 620 x 900 (mm) 30.3 x 24.4 x 35.4 (inch)	986 x 853 x 2040 (mm)	620 x 710 x 900 (mm)	480 x 548 x 575 (mm 18.9 x 21.6 x 22.6 (inc
Inte	erior dimensions (W x D x H)	620 x 523 x 665 (mm)	490 x 523 x 665 (mm)	350 x 378 x 375 (mm)	490 x 523 x 665 (mm)	490 x 505 x 690 (mm) 19.3 x 19.9 x 27.2 (inch)	806 x 693 x 1524 (mm)	490 x 523 x 665 (mm)	350 x 378 x 375 (mm
nte	erior volume	24.4 X 20.6 X 26.2 (Inch) 215 L / 7.6 cu.ft.	19.3 X 20.6 X 26.2 (inch) 170 L / 6.0 cu.ft.	49 L / 1.7 cu.ft.	170 L / 6.0 cu.ft.	170 L / 6.0 cu.ft.	851L / 30.1 cu.ft.	170 L / 6.0 cu.ft.	49 L / 1.7 cu.ft.
	t weight	106 kg / 234 lbs.	93 kg / 205 lbs.	49 kg / 108 lbs.	92 kg / 203 lbs.	108 kg / 238 lbs.	275 kg / 606 lbs.	94 kg / 207 lbs.	50 kg / 110 lbs.
	dical purposes	100 kg / 201 lbd.	00 kg / 200 lb0.	10 kg / 100 lb0.	-	ue, organs, embryos	270 kg / 000 hbt.	01 kg / 207 ibo.	do kg / Ho ibo.
Temperature	Heating method		Direct Heat & A	Air Jacket (DHA)	Heater with fan air circulation, Cross shelf laminar air flow	Direct Heat & A	Direct Heat & Air Jacket (DHA)		
	Temp. control system		Microprocessor PID						
duia	Temp. range			5°C above an	bient temperature to +5	0°C (Ambient temperatur	e: 5°C to 35°C)		
Ĕ	Temp. uniformity		±0.2	5°C*		±0.2°C*	±0.5°C*	±0.2	5°C*
	Temp. controllability				±0.1°C*				
	CO2 control system	On-Off control	Microprocessor PID		On-Off control			Microprocessor PID	
2	CO2 sensor	Infrared	Dual Infrared		Thermal conductivity		Infrared	Dual Infrared	Thermal conductivit
C02	CO2 range					20%			
	CO2 controllability				±0.1	5%*			
	O2 control system	_	_	—	-	-	—	Micropro	cessor PID
	O2 sensor	_	—	_	—	_	_	Zirc	onia
02	O2 range	_	_	_	_	_	_	1 to 18%,	22 to 80%
	O2 controllability				_	_	_	±0.2	
Humidity	Humidifying system		Natural vaporization with water in humidity pan					Natural vaporization with water in humidity pan	
Ŧ	Chamber humidity		95 ±5% RH					95 ±5% RH	
	Shelf dimensions (W x D x H)	580 x 450 x 12 (mm) 22.8 x 17.7 x 0.5 (inch)	450 x 450 x 12 (mm) 17.7 x 17.7 x 0.5 (inch)	310 x 310 x 12 (mm) 12.2 x 12.2 x 0.5 (inch)	450 x 450 x 12 (mm) 17.7 x 17.7 x 0.5 (inch)	450 x 450 x 12 (mm) 17.7 x 17.7 x 0.5 (inch)	776 x 659 x 10 (mm) 30.6 x 25.9 x 0.4 (inch)	450 x 450 x 12 (mm) 17.7 x 17.7 x 0.5 (inch)	310 x 310 x 12 (mm 12.2 x 12.2 x 0.5 (inc
Shelves	Shelf material		Co	oper-enriched stainless s	teel	·	Copper alloy stainless steel	Copper-enriche	d stainless steel
S	Maximum load	5 kg / 11 lbs. per shelf	7 kg / 15.4 lbs. per shelf	4 kg / 8.8 lbs. per shelf	7 kg / 15.4	lbs. per shelf	30 kg / 66.1 lbs. per shelf	7 kg / 15.4 lbs. per shelf	4 kg / 8.8 lbs. per sh
	Shelves	5 Standard, 15 Max.	4 Standard, 15 Max.	3 Standard, 6 Max.	3 Standard, 15 Max.	6 Standard, 19 Max.	5 (standard)	3 Standard, 15 Max.	3 Standard, 6 Max.
Contamination control	Interior surface		Copper-enriched	I Stainless Steel		Stainless Steel	Copper-enriched stainless steel (except humidifying pan)	Copper-enriched	l Stainless Steel
ninat	UV lamp (ozone-free)	Standard	Option	Option	Option		Option	Opt	tion
Contarr	H2O2 decontamination cycle	-	Option	_	_	_	_	Option	_
Wa	ter level sensor		Optica	al type		—	Thermal type	Optica	al type
Acc	cess port		30mm (1.2") diameter					30mm (1.2") diameter	
Air	filter			0.3µm, Efficiency	: 99.97% (for CO ₂)			0.3µm, Efficiency: 99	.97% (for CO ₂ /N ₂ /O ₂)
Alarm system		High/low temperature CO2 density Door ajar Water level Independent overheat protection	CO2 density Door ajar UV lamp failure Water level		CO2 density Door ajar Water level Independent overheat protection	High/low temperature C02 density Door ajar Water level Independent overheat protection	• CO ₂ /O2 density • Door ajar • UV lamp failure		
Ren	note alarm contacts				30V DC, 2A allowable				
/ი	Itage specification by de	stination							

tive	Europe	230V, 50Hz (CE)	MCO-20AIC-PE	MCO-19AIC-PE	MCO-5AC-PE	MCO-18AC-PE	MCO-175-PE	MCO-80IC-PE	MCO-19M-PE	MCO-5M-PE
entati	Korea	220V, 60Hz	MCO-20AIC-PK	MCO-19AIC-PK	MCO-5AC-PK	MCO-18AC-PK	—	MCO-80IC-PK	MCO-19M-PK	MCO-5M-PK
rese		220V, 50Hz	MCO-20AIC-PB	MCO-19AIC-PB	MCO-5AC-PB	MCO-18AC-PB	—	—	MCO-19M-PB	MCO-5M-PB
Rep	Taiwan	110V/220V, 60Hz	MCO-20AIC-PT	MCO-19AIC-PT	MCO-5AC-PT	MCO-18AC-PT	—	_	MCO-19M-PT	MCO-5M-PT

* Conditions

Ambient temperature: 25°C, Temperature setting: 37°C, Co₂ level setting: 5%, no load Caution: For using the equipment at altitudes higher than 1,000m, the standard outer glass door must be replaced with a specific glass door. Please consult your Panasonic sales representative or agent for more information and to arrange airfreighting if required. Use of equipment in the chamber will require AC power from an external outlet. Panasonic guarantees the product under certain warranty conditions. Panasonic in no way shall be responsible for any loss of content or

damage to content. • Appearance and specifications are subject to change without notice.



DISTRIBUTED BY:

Panasonic Healthcare Co., Ltd., Gunma Factory is certified for: Quality management system: ISO9001

Medical devices quality management system: ISO13485



Panasonic Healthcare Co., Ltd., Gunma Factory is certified for:

Environmental management system: ISO14001



http://biomedical.sanyo.com/ 167-2012-04